

Headline Findings 2018 Offshore Higher Education Student Survey



6%

ONLINE

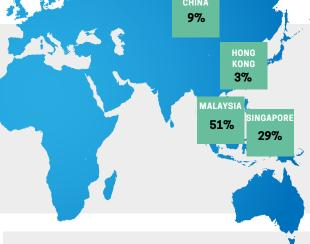
3%

PROGRAM Type	NUMBER OF PROGRAMS	PROPORTION OF RESPONDENTS
niche (1 - 99 students)	15	4%
small (100 - 499 students)	12	4%
middle (500 - 1,999 students)	8	22%
large (2,000+ students)	2	14%
branch campuses	6	56%

Proportion of respondents by study location

Note: Other includes Bhutan, Mauritius, New Zealand, Papua New Guinea, Sri Lanka, United Arab Emirates and Vietnam.

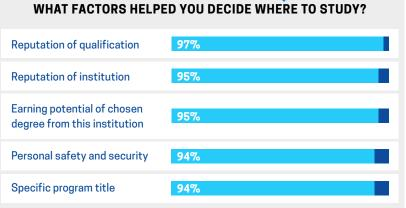
PROPORTION OF RESPONDENTS




Foundation 3% Undergraduate - 82% Postgraduate (coursework) - 10%

Postgraduate (research) - 4%

Other/Non-award - 1%



PROPORTION OF RESPONDENTS SATISFIED OR VERY SATISFIED



FUTURE PLANS		
41% Entering employment	33% Going travelling or as yet undecided	
23% Further study at home or overseas	5% Further study in Australia	

94% FEEL ENGAGED WITH THEIR STUDIES

70% WOULD RECOMMEND OR STRONGLY RECOMMEND THE INSTITUTION TO OTHERS